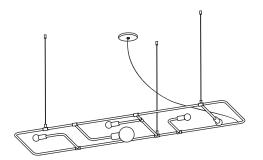
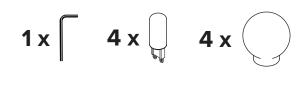
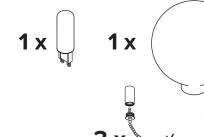
BEAUBIEN SUSPENSION

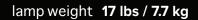




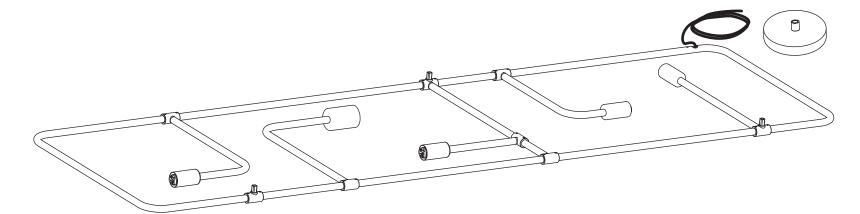




- To be installed by an electrician to an electrical box
- Use appropriate screws and anchors where necessary. Do not use the wall anchors for the ceiling position
- Wear enclosed gloves when handling lamp
- Hold lamp by the frame
- Handle materials with care. Please consult lamp maintenance sheet on our web site

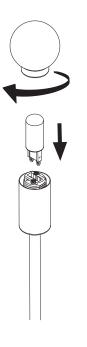




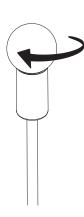




Important steps to follow when installing a glass globe

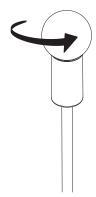




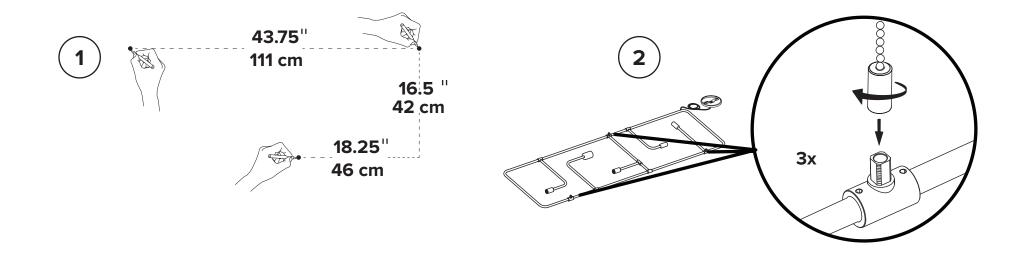


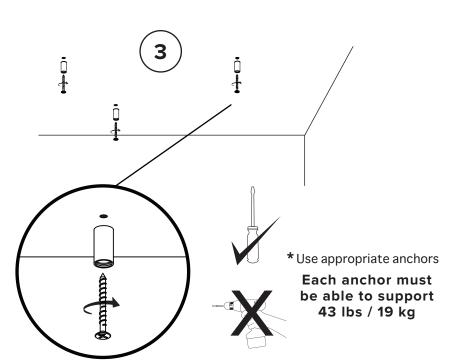
Screw in globe gently until it is tight.

Do not force the globe.



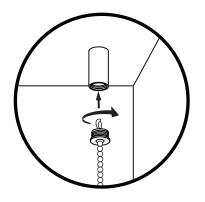
Unscrew bulb slightly 1/2 turn.







Do not install at less than 6" from the ceiling



Adjust chain lenghts before installing them to the ceiling. When luminaire is level trim excess cable

