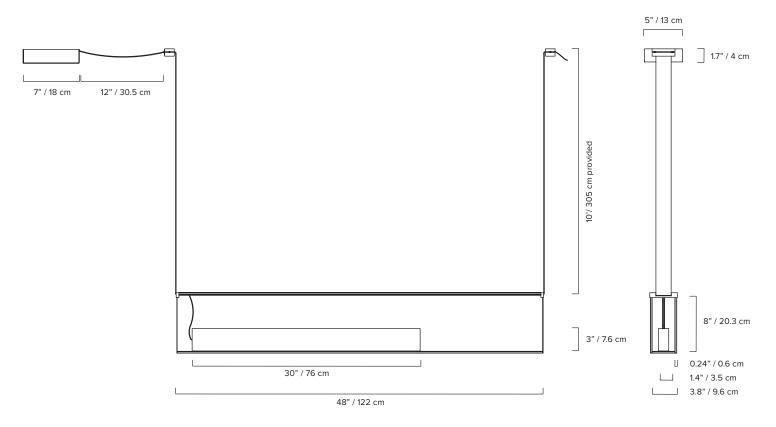


### SAINTE 06

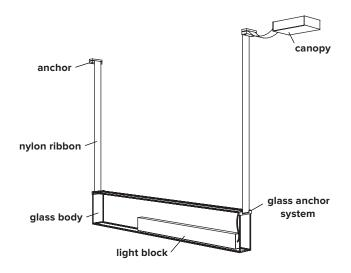
Sainte is a collection about the forces that anchor us, a suspension light in dialogue with gravity. Reimagining the rectangle in layered, colourful glass, Sainte offers an elegant floating mass supported by robust nylon ribbons. Powered by a flat wire embedded in the nylon, these anchors carry a casual, contemporary spirit: an everyday material flirting with its graceful, minimalist centre. The form can suspend from any height, at a specified angle, and in multiples, offering infinite architectures and possibilities. As a collection, it presents a dance of contrasting materials and an equilibrium of opposing powers.

| type:           | suspension  |
|-----------------|---|
| construction:   | aluminum polished light block, glass anchor system and<br>ceiling anchors<br>polyester laminated glass (one side)<br>nylon ribbon<br>PMMA frosted diffuser  |
| specifications: | source: LED array, integrated<br>power consumption: 26.8W<br>colour temperature 2700K, 3000K, dim to warm.<br>see order guide<br>lumen output: 2700K - 1217Im<br>colour rendering index: ≥90 CRI<br>colour consistency: 3 SDCM<br>expected lifetime: ≥50 000h |
| control:        | 120-277V: On/Off, 0-10V, Phase Dimming (120V only)<br>220-240V: On/Off, Phase Dimming, DALI<br>refer to our recommended list of dimmer models   |
| ribbon length:  | 10' / 305 cm each side, width: 2" / 5.9 cm  |
| weight:         | 41.8 lb / 18.6 kg   |
| certifications: |   |
| warranty:       | 2 years   |



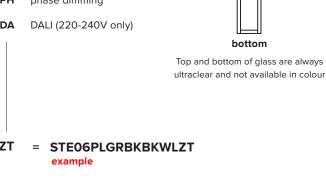
### **ORDER GUIDE: SKU**

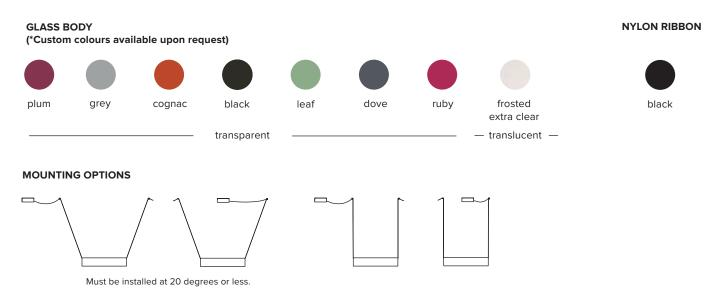
| COL | LECTION | MODEL | GLASS BODY ( Side A and Side B) |                           |  |
|-----|---------|-------|---------------------------------|---------------------------|--|
| STE | sainte  | 06    | PLGR                            | plum, grey                |  |
|     |         |       | СОВК                            | cognac, black             |  |
|     |         |       | LFLF                            | leaf, leaf                |  |
|     |         |       | DVDV                            | dove, dove                |  |
|     |         |       | RUFC                            | ruby, frosted extra clear |  |
|     |         |       | PLFC                            | plum, frosted extra clear |  |
|     |         |       | *CC                             | custom colour             |  |
| STE |         | 06    | PLGR                            |                           |  |



COLOUR NYLON RIBBON CANOPY **TEMPERATURE (CCT)** CONTROL top BK black warm light (2700K) 0-10V dimming (120V only) BK black WL ZΤ side B side A WH white NL neutral light (3000K) PH phase dimming DALI (220-240V only) DA D27 dim to warm (2700K to 2200K) bottom D30 dim to warm (3000K to 2200K) ССТ Other CCT available upon request\* WL BK BK ZΤ = STE06PLGRBKBKWLZT

\*Specific CCT selection only available in 100K increments, from 2200K to 4000K inclusively. Not available with Dim-to-Warm feature.





#### **TESTED DIMMER COMPATIBILITY LIST - 120V\***

Phase cut dimming (leading edge or trailing edge\*\*)

| Dimmer brand | Model      | Max level | Min level | Dimming Protocol |
|--------------|------------|-----------|-----------|------------------|
| Cooper/Eaton | DAL06P     | 100%      | 0%        | Phase Cut        |
| Cooper/Eaton | DLC03P     | 100%      | 4%        | Phase Cut        |
| Cooper/Eaton | SLC03P     | 100%      | 1%        | Phase Cut        |
| Leviton      | IPE04-1LZ  | 100%      | 7%        | Phase Cut        |
| Leviton      | IPI06-1LZ  | 100%      | 0%        | Phase Cut        |
| Leviton      | VPE06-1LZ  | 100%      | 10%       | Phase Cut        |
| Lutron       | DVCL-153P  | 100%      | 1%        | Phase Cut        |
| Lutron       | DVELV-303P | 100%      | 8%        | Phase Cut        |
| Lutron       | FAELV-500  | 100%      | 12%       | Phase Cut        |
| Lutron       | MAELV-600  | 100%      | 7%        | Phase Cut        |
| Lutron       | SELV-300P  | 100%      | 8%        | Phase Cut        |
| Lutron       | TGCL-153P  | 100%      | 1%        | Phase Cut        |

### **TESTED DIMMER COMPATIBILITY LIST - 230V\***

Phase cut dimming (leading edge or trailing edge\*\*)

| Dimmer brand | Model      | Max level | Min level | Dimming Protocol |
|--------------|------------|-----------|-----------|------------------|
| BerKer       | 283010     | 100%      | 7.7%      | Phase Cut        |
| Busch-Jaeger | 6523U      | 100%      | 0.0%      | Phase Cut        |
| CLIPSAL      | 32E450LM   | 100%      | 4.5%      | Phase Cut        |
| CLIPSAL      | 32E450TM   | 100%      | 1.7%      | Phase Cut        |
| CLIPSAL      | 32E450UDM  | 100%      | 2.5%      | Phase Cut        |
| ELKO         | 315GLE     | 100%      | 0.2%      | Phase Cut        |
| ELKO         | 316GLED    | 100%      | 9.1%      | Phase Cut        |
| Finder       | 15.91.8    | 100%      | 2.9%      | Phase Cut        |
| Gira         | 117600/101 | 100%      | 4.4%      | Phase Cut        |
| Hager        | EVN011     | 100%      | 1.1%      | Phase Cut        |
| Hager        | EVN012     | 100%      | 1.1%      | Phase Cut        |
| Niko         | 325        | 100%      | 0.1%      | Phase Cut        |
| Schneider    | 40300.RC   | 100%      | 3.1%      | Phase Cut        |

Some dimmers require a minimum load, check specifications.


\*Other dimmers that specify LED lamp compatibility may operate without issue.

We recommend conducting your own test before final installation.

\*\*Leading edge is also known as TRIAC or Forward Phase.

Trailing edge is also known as ELV or Reverse Phase.

### EU ENERGY LABEL



#### NOTES:

- must be installed by an electrician
- LED may only be changed by Lambert & Fils or other authorized personnel
  not protected against liquids (refer to IP20)
- additional charges for modifications or for special orders
- please refer to maintenance sheet on website for cleaning instructions