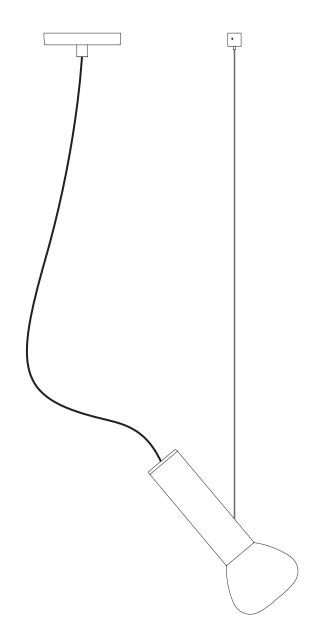
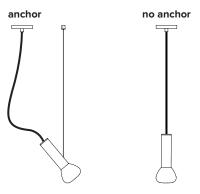
PARC 02





- Please read entire manual before begining to install
- To be installed by an electrician to an electrical box
- Use appropriate screws where necessary
- Use appropriate anchors and ensure your electrical box can hold the weight of the luminaire.
- Wear enclosed gloves when handling lamp
- Handle materials with care. Please consult lamp maintenance sheet on our web site

4 lbs. / 1.75 kg

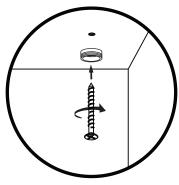




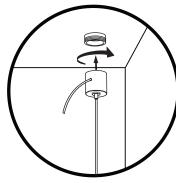
Wear enclosed gloves when handling luminaire, particularly the globe.



For anchor mounting. For no anchor skip to step 3.





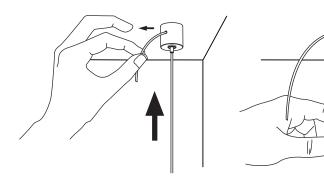


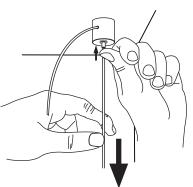
USE APPROPRIATE ANCHORS



Note that the placement of your canopy in relation to the anchor will affect the direction of your luminaire









Secure the cable gripper then trim extra cable when desired level and height (X) are acheived

