CLIFF SUSPENSION 07



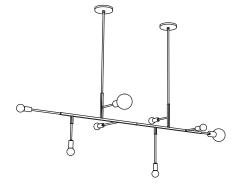


















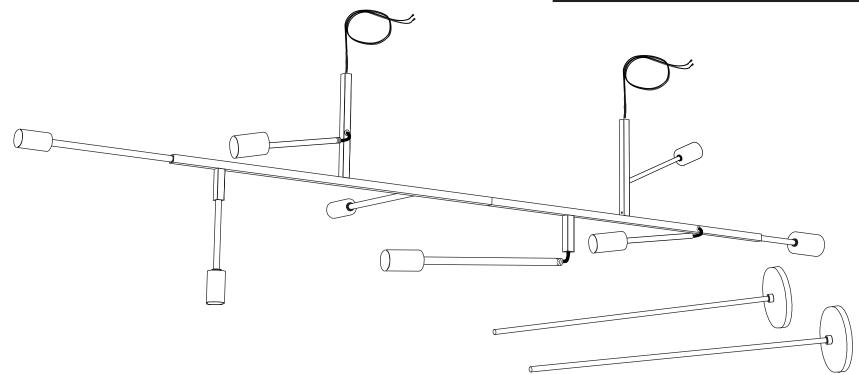
G80



- Use appropriate screws and anchors where necessary
- Wear enclosed gloves when handling lamp
- Handle materials with care. Please consult lamp maintenance sheet on our web site

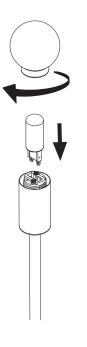
8 lbs.



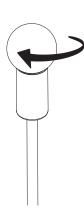




Important steps to follow when installing a glass globe

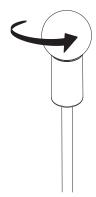






Screw in globe gently until it is tight.

Do not force the globe.



Unscrew bulb slightly 1/2 turn.

