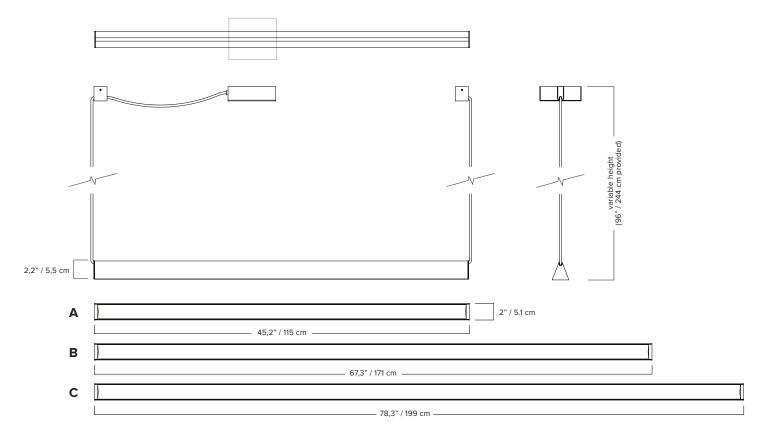


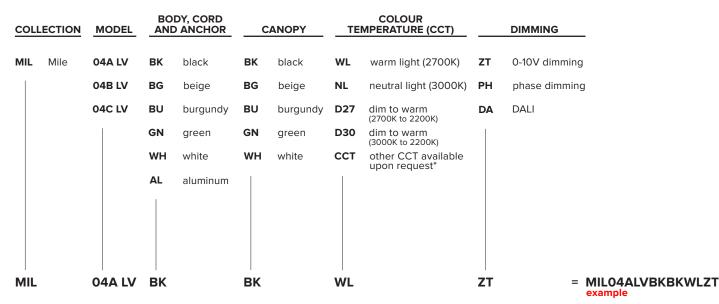
MILE 04

A collaboration between Lambert & Fils and Guillaume Sasseville, Mile offers a variation on the linear suspension, pared down to its simplest, asymmetrical expression, with two lines floating in surprising equilibrium. Direct and indirect light are separated by a 90° pivot, thus marking out space with light. A play on contrasts, Mile is part art installation and part utilitarian light. The use of linear LED technology and the cords clamped into the structure add to the weightless, almost levitating feel of the lamp.

type:	suspension
construction:	powder coated or polished aluminum body powder coated or polished steel anchors powder coated steel canopy frosted acrylic diffuser polyester cord
specifications:	source: LED array, integrated power consumption: A - 27W / B - 38W / C - 45W lumen output: LED 2700K - lumens TBD LED 3000K - lumens TBD colour rendering index: ≥90 CRI colour consistency: 3 SDCM expected lifetime: ≥50 000h
control:	120/277V on/off, 0-10V or phase dimming (120V only) 220-240V on/off, DALI or phase dimming refer to our recommended list of dimmer models
cord length:	mains/line cord - 120" / 304 cm non-electrical cord - 96" / 244 cm
weight:	A - 3.7 lb - 1.7 kg / B - 4.4 lb - 2 kg / C - 5.2 lb - 2.3 kg
certifications:	Elenes (E violes 🖉 IP20
warranty:	2 years



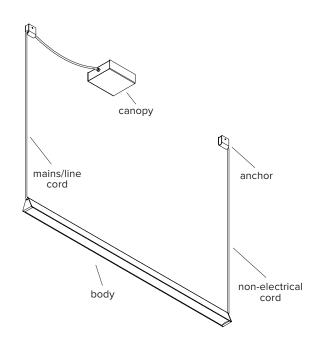
ORDER GUIDE: SKU



 * Specific CCT selection only available in 100K increments, from 2200K to 4000K inclusively. Not available with Dim-to-Warm feature.

FINISH





NOTES

- must be installed by an electrician
- LED may only be changed by Lambert & Fils or other authorized personnel
- not protected against liquids (refer to IP20)
- additional charges for modifications or for special orders
- please refer to maintenance sheet on website for cleaning instructions

DIMMER SPECIFICATIONS

TESTED DIMMER COMPATIBILITY LIST - 120V*

Phase cut dimming (leading edge or trailing edge**)

MILE 04 A

Dimmer brand	Model	Max level	Min level	Dimming Protocol
Cooper	DAL06P	99%	1%	Phase Cut
Cooper	DLC03P	99%	2%	Phase Cut
Cooper	SLC03P	99%	1%	Phase Cut
Leviton	IPE04	99%	7%	Phase Cut
Leviton	IPI06-1LZ	99%	1%	Phase Cut
Leviton	VPE06	99%	10%	Phase Cut
Leviton	6631-2	99%	1%	Phase Cut
Leviton	6633-P	99%	1%	Phase Cut
Leviton	6683-IW	99%	1%	Phase Cut
Lutron	CT103P	99%	10%	Phase Cut
Lutron	DVCL-153P	99%	1%	Phase Cut
Lutron	DV600P	99%	7%	Phase Cut
Lutron	DVELV303P	99%	7%	Phase Cut
Lutron	LG600P	99%	6%	Phase Cut
Lutron	SELV300P	98%	8%	Phase Cut
Lutron	S600P	99%	2%	Phase Cut
Lutron	TGCL-153P	99%	6%	Phase Cut

MILE 04 B

Dimmer brand	Model	Max level	Min level	Dimming Protocol
Cooper	SLC03P	98%	1%	Phase Cut
Leviton	IPE04	99%	10%	Phase Cut
Leviton	VPE06	98%	14%	Phase Cut
Lightolier	ZP260QEW	98%	11%	Phase Cut
Lutron	DVELV303P	98%	11%	Phase Cut
Lutron	MAELV600	98%	18%	Phase Cut
Lutron	FAELV500	99%	17%	Phase Cut
Lutron	SELV300P	98%	11%	Phase Cut
Lutron	TGCL-153P	98%	9%	Phase Cut

MILE 04 C

Dimmer brand	Model	Max level	Min level	Dimming Protocol
Cooper	DLC03P	100%	2%	Phase Cut
Cooper	SLC03P	100%	1%	Phase Cut
Leviton	IPI06-1LZ	100%	1%	Phase Cut
Leviton	VPE06	100%	10%	Phase Cut
Leviton	6631-2	100%	1%	Phase Cut
Leviton	6633-P	100%	7%	Phase Cut
Leviton	6683-1W	100%	2%	Phase Cut
Lightrolizer	ZP260QEW	100%	5%	Phase Cut
Lutron	DVCL-153P	100%	2%	Phase Cut
Lutron	DVELV303P	100%	9%	Phase Cut
Lutron	DV600P	100%	3%	Phase Cut
Lutron	LG600P	100%	5%	Phase Cut
Lutron	MAELV600	100%	3%	Phase Cut
Lutron	SELV300P	100%	9%	Phase Cut
Lutron	S600P	100%	9%	Phase Cut
Lutron	S-603PG	97%	10%	Phase Cut
Lutron	TG-600P	100%	10%	Phase Cut
Lutron	TGCL-153P	100%	2%	Phase Cut

Some dimmers require a minimum load, check specifications.

*Other dimmers that specify LED lamp compatibility may operate without issue. We recommend conducting your own test before final installation.

**Leading edge is also known as TRIAC or Forward Phase. Trailing edge is also known as ELV or Reverse Phase.

DIMMER SPECIFICATIONS

TESTED DIMMER COMPATIBILITY LIST - 230V*

Phase cut dimming (leading edge or trailing edge**)

MILE 04 A

Dimmer brand	Model	Max level	Min level	Dimming Protocol
Clipsal	32E450TM	100%	1.4%	Phase Cut
Clipsal	32E450UDM	100%	2.0%	Phase Cut
DIGINET	MEDM	100%	0.0%	Phase Cut
DIGINET	MMDM/PB	100%	0.0%	Phase Cut
ELKO	315GLE	100%	0.1%	Phase Cut
ELKO	316GLED	100%	8.8%	Phase Cut
GIRA	117600/101	100%	3.4%	Phase Cut
Legrand	78401	100%	0.0%	Phase Cut
Niko	325	100%	0.0%	Phase Cut
Schneider	40300 RC	100%	2.5%	Phase Cut

MILE 04 B

MIL04B is compatible with Trailing edge dimmers only

Dimmer brand	Model	Max level	Min level	Dimming Protocol
Clipsal	32E450TM	100%	25%	Phase Cut
Clipsal	32E450UDM	100%	31%	Phase Cut

MILE 04 C

Dimmer brand	Model	Max level	Min level	Dimming Protocol
Clipsal	32E450TM	100%	1.9%	Phase Cut
Clipsal	32E450UDM	100%	2.4%	Phase Cut
DIGINET	MEDM	100%	0.0%	Phase Cut
DIGINET	MMDM/PB	100%	0.0%	Phase Cut
ELKO	315GLE	100%	0.3%	Phase Cut
ELKO	316GLED	100%	2.2%	Phase Cut
GIRA	117600/101	100%	3.4%	Phase Cut
Legrand	78401	100%	0.0%	Phase Cut
Niko	325	100%	0.0%	Phase Cut
Schneider	40300 RC	100%	2.3%	Phase Cut

Some dimmers require a minimum load, check specifications.

*Other dimmers that specify LED lamp compatibility may operate without issue. We recommend conducting your own test before final installation.

**Leading edge is also known as TRIAC or Forward Phase. Trailing edge is also known as ELV or Reverse Phase.

EU ENERGY LABEL

