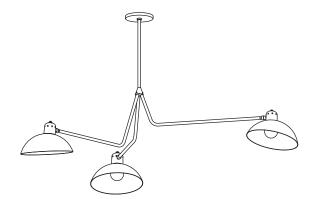
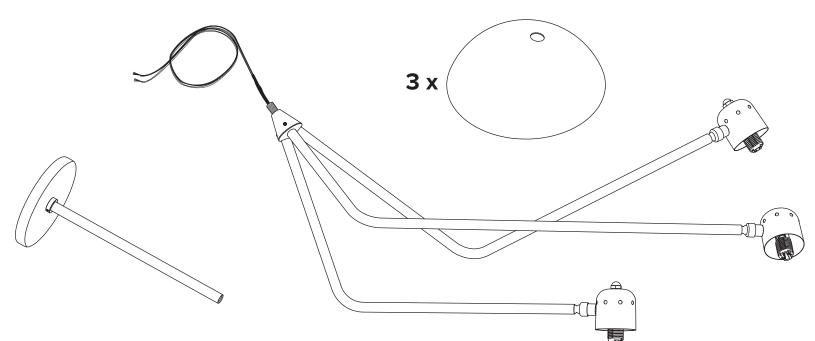
## **WALDORF TRIPLE**





• To be installed by an electrician to an electrical box

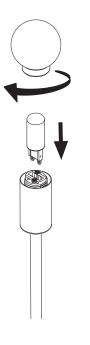
- Use appropriate screws and anchors where necessary
- Wear enclosed gloves when handling lamp
- Handle materials with care. Please consult lamp maintenance sheet on our web site



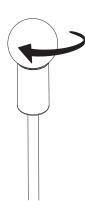
## lambert&fils



## Important steps to follow when installing a glass globe

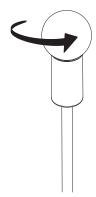






Screw in globe gently until it is tight.

Do not force the globe.



Unscrew bulb slightly 1/2 turn.



Loosen set screw, position arm, re-tighten set screw. Do not pull on arm.



\* Screw gently, but firmly

