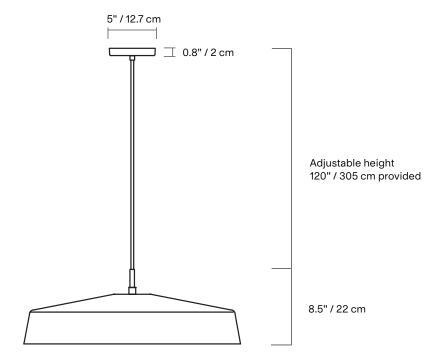
CLIFF DOME

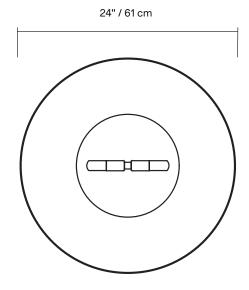


The Dot Collection combines the directness of exposed, spherical bulbs with the rich materiality of brass. Focused, geometric compositions contain these two features, balancing line, surface, and luminous points. The result is a collection of lamps based in the reflectivity of brass—lamps that are both atmospheric and firm.

TYPE	Pendant			
CONSTRUCTION	Powder coated aluminum Brass disc and hardware Polyester cord			
SPECIFICATIONS	Source: LED lamp provided (G9 base) Power consumption: 2x 3.5W Lumen output: 638Im			
	Colour temperature: 2700K included * 3000K available upon request Colour rendering index: ≥ 90 CRI standard Expected lifetime: ≥ 25 000h			
CONTROL	Refer to our recommended list of dimmer models			
TOTAL HEIGHT	120" / 305 cm			
WEIGHT	13 lb / 5.8 kg			
CERTIFICATIONS	©∰ UK CE VKoHS ፟ IP20			
WARRANTY	2 years			







^{*}dimensions are approximate and may vary slightly

FINISH







Brass

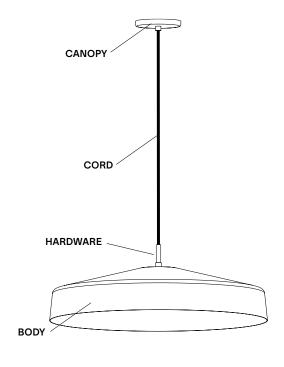
Flat black

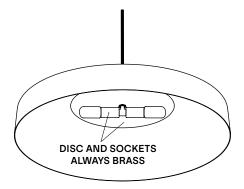
Graphite

NOTES

- Must be installed by an electrician
- Not protected against liquids (refer to IP20)
 Additional charges for modifications or for special orders
- Please refer to maintenance sheet on our website for cleaning instructions

LAMP ANATOMY





		Example	Fill with your selection
COLLECTION	CLI Cliff	CLI	CLI
MODEL	05	05	05
FINISH Flat black	Hardwware: brass or graphite BKBR Brass BKGR Graphite	BKBR	
FULL SKU		CLI05BKBR	
		NOTES	

FOR HARDWIRE ONLY

DIMMER LIST COMPATIBILITY FOR G9 LED BULBS - 120V

The dimming technology offering the best results is ELV (electronic low voltage) dimmers with reverse phase or trailing edge control.

DIMMER BRAND	MODEL	MAX LEVEL	MIN LEVEL	DIMMING PROTOCOL
LUTRON - MAESTRO	MAELV-600	100%	0%	Phase Cut
LUTRON - SKYLARK	SELV-300P	100%	0%	Phase Cut
LUTRON - SKYLARK	SELV-300P	100%	0%	Phase Cut
LUTRON - SKYLARK	CTELV-303P	100%	0%	Phase Cut
LUTRON - DIVA	DVELV-300P	100%	0%	Phase Cut
LEGRAND - ADORNE	TRUE UNIVERSAL	100%	30%	Phase Cut

DIMMER LIST COMPATIBILITY FOR G9 LED BULBS - 230V

Phase cut dimming (leading edge or trailing edge**)

DIMMER BRAND	MODEL	MAX LEVEL	MIN LEVEL	DIMMING PROTOCOL
VARILIGHT	V-PRO	100%	2%	Phase Cut
LEGRAND - NILOÉ	3 996 35	87%	15%	Phase Cut
NIKO	310-0280X	94%	5%	Phase Cut
NIKO	310-0190X	100%	1%	Phase Cut

^{*}Other dimmers can yield good results and we recommend conducting your own test before final installation.

Some dimmers require a minimum load, check specifications.

 ${}^{\star} Other\ dimmers\ that\ specify\ LED\ lamp\ compatibility\ may\ operate\ without\ issue.$

We recommend conducting your own test before final installation.

 $\ensuremath{^{\star\star}}\xspace Leading}$ edge is also known as TRIAC or Forward Phase.

Trailing edge is also known as ELV or Reverse Phase.