LAURENT 02



The Laurent Collection distills the milk globe to its essential relationship between circle and sphere. A series of thin forms compliment the Laurent globes—forms that carve through space, moving between line, surface, and volume. These forms combine in endless patterns, making it possible for an installation of Laurent lamps to inhabit any space with subtlety and quiet strength.

ТҮРЕ	Suspension				
CONSTRUCTION	Polished brass, powder coated aluminium or nickel plated steel frame Handblown opaline glass globe Powder coated aluminium or brass hardware Polyester cord				
SPECIFICATIONS	Source: LED lamp provided (G9 base) Power consumption: 4x 4.5W Lumen output: 1276lm				
	Colour temperature: 2700K included * 3000K available upon request Colour rendering index: ≥ 90 CRI standard Expected lifetime: ≥ 25 000h				
CONTROL	Refer to our recommended list of dimmer models				
CORD LENGTH	84" / 213 cm (minimum 30" / 76 cm for angled wires)				
WEIGHT	Parrallel- brass/nickel plated: 17.8 lb / 8.1 kg aluminium: 14.1 lb / 6.4 kg Angled- brass/nickel plated: 15.5 lb / 7 kg aluminium: 11.9 lb / 5.4 kg				
CERTIFICATIONS	·				
WARRANTY	2 years				

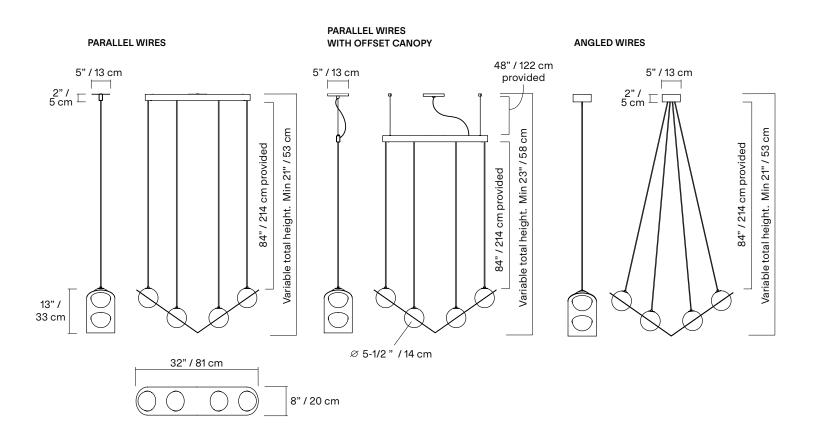
Spec Drawings

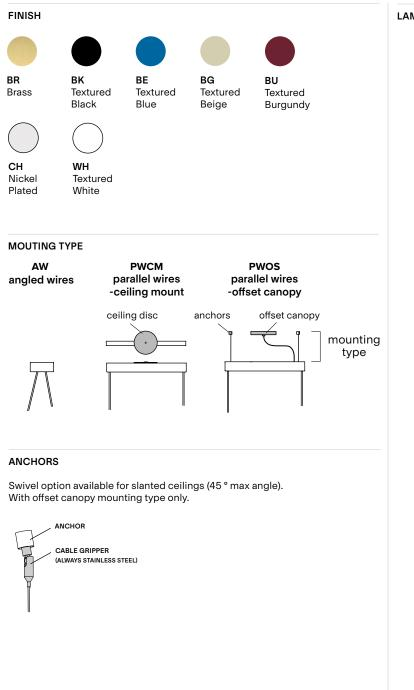
NOTES

- Luminaire total height (ceiling to lowest point of luminaire) Min - parallel or angled: 21" / 53 cm offset: 23" / 58 cm
 - Max parallel or angled: 99" / 251 cm (84" / 214 cm cord provided) offset: 147" / 373 cm (84"/ 214 cm cords + 48" / 122 cm aircraft cables provided)

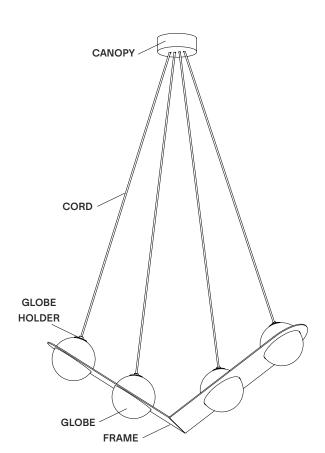
*For any height outside these parameters, contact Lambert & Fils

- Luminaire height is adjustable on site
- Only luminaires with parallel cords and offset connections are available for slanted ceiling-45° or less, contact Lambert & Fils
- Dimensions are approximate and may vary slightly





LAMP ANATOMY



NOTES

- Must be installed by an electrician
- Not protected against liquids (refer to IP20)
- Ceiling anchors not meant for slanted ceilings (available upon request)
- Additional charges for modifications or for special orders
- Please refer to maintenance sheet on website for cleaning instructions

lambert&fils

Order Guide: SKU

		Example	Fill with your selection
COLLECTION	LAURENT LRT	LRT	LRT
MODEL	02	02	02
MOUNTING TYPE	AWAngled wiresPWOSParallel wires (offset canopy)PWCMParallel wires (ceiling mount)	AW	
FRAME	 BK Textured Black BE Textured Blue BG Textured Beige BR Brass BU Textured Burgundy CH Nickel plated 	ВК	
CORD	BK Black BE Blue BG Beige BR Brass BU Burgundy WH White	ВК	
CANOPY	BKTextured BlackBETextured BlueBGTextured BeigeBUTextured BurgundyWHTextured White	ВК	
MOUNTING TYPE FINISH* TO CHOOSE ONLY WITH PARALLEL WIRES.	 BK Textured Black BE Textured Blue BG Textured Beige BU Textured Burgundy WH Textured White 	вк	
FULL SKU	FULL SKU		KBK
		NOTES	

NOTES

*Custom colour available upon request. Material library on website.

Dimmer Specifications

DIMMER LIST COMPATIBILITY FOR G9 LED BULBS - 120V

The dimming technology offering the best results is ELV (electronic low voltage) dimmers with reverse phase or trailing edge control.

DIMMER BRAND	MODEL	MAX LEVEL	MIN LEVEL	DIMMING PROTOCOL
LUTRON - MAESTRO	MAELV-600	100%	0%	Phase Cut
LUTRON - SKYLARK	SELV-300P	100%	0%	Phase Cut
LUTRON - SKYLARK	SELV-300P	100%	0%	Phase Cut
LUTRON - SKYLARK	CTELV-303P	100%	0%	Phase Cut
LUTRON - DIVA	DVELV-300P	100%	0%	Phase Cut
LEGRAND - ADORNE	TRUE UNIVERSAL	100%	30%	Phase Cut

DIMMER LIST COMPATIBILITY FOR G9 LED BULBS - 230V

Phase cut dimming (leading edge or trailing edge**)

DIMMER BRAND	MODEL	MAX LEVEL	MIN LEVEL	DIMMING PROTOCOL
VARILIGHT	V-PRO	100%	2%	Phase Cut
LEGRAND - NILOÉ	3 996 35	87%	15%	Phase Cut
NIKO	310-0280X	94%	5%	Phase Cut
NIKO	310-0190X	100%	1%	Phase Cut

*Other dimmers can yield good results and we recommend conducting your own test before final installation.

Some dimmers require a minimum load, check specifications.

*Other dimmers that specify LED lamp compatibility may operate without issue.

We recommend conducting your own test before final installation.

**Leading edge is also known as TRIAC or Forward Phase.

Trailing edge is also known as ELV or Reverse Phase.